

Tracking Your Consortium's Priorities: From CLNA → Local Application → Budget

February 2022



WE'RE GLAD YOU'RE HERE!



This Photo by Unknown Author is licensed under <u>CC BY</u>

Session will be recorded



<u>This Photo</u> by Unknown Author is licensed under <u>CC BY</u>

- Session will be recorded
- Keep an eye on the chat for links to files




<u>This Photo</u> by Unknown Author is licensed under <u>CC BY</u>

- Session will be recorded
- Keep an eye on the chat for links to files
- Hold questions until the end



<u>This Photo</u> by Unknown Author is licensed under <u>CC BY</u>

Let's Get Started!



Looking Back

 Consortia have completed one full Comprehensive Local Needs Assessment (CLNA)



Looking Back

- Consortia have completed one full Comprehensive Local Needs Assessment (CLNA)
- Results of the CLNA identified a wide range of priorities that needed to be addressed




Looking Back

- Consortia have completed one full Comprehensive Local Needs Assessment (CLNA)
- Results of the CLNA identified a wide range of priorities that needed to be addressed
- Perkins spending was not always connected to those priorities




Looking Ahead




 Consortia must complete another Comprehensive Local Needs Assessment

Looking Ahead



- Consortia must complete another Comprehensive Local Needs Assessment
- Narrative describing strategies for improvement within the local application must tightly connect with the CLNA

Looking Ahead



- Consortia must complete another Comprehensive Local Needs Assessment
- Narrative describing strategies for improvement within the local application must tightly connect with the CLNA
- Perkins spending must tightly connect with priorities identified in the CLNA

Our Purpose Today



What's required to connect all the pieces together

Our Purpose Today



- What's required to connect all the pieces together
- What's optional for connecting all the pieces together

Our Purpose Today



- What's required to connect all the pieces together
- What's optional for connecting all the pieces together
- How can you demonstrate the connection between the CLNA, local application, and budget





What's Required?



Minnesota's Comprehensive Local Needs Assessment Guide

For the submission of Strengthening Career and Technical Education for the 21st Century (Perkins V) Local Application

Consortium decision making for CTE programs is data driven







Minnesota's Comprehensive Local Needs Assessment Guide

For the submission of Strengthening Career and Technical Education for the 21st Century (Perkins V) Local Application

- Consortium decision making for CTE programs is data driven
- CLNA drives development of the consortium application and guides spending decisions





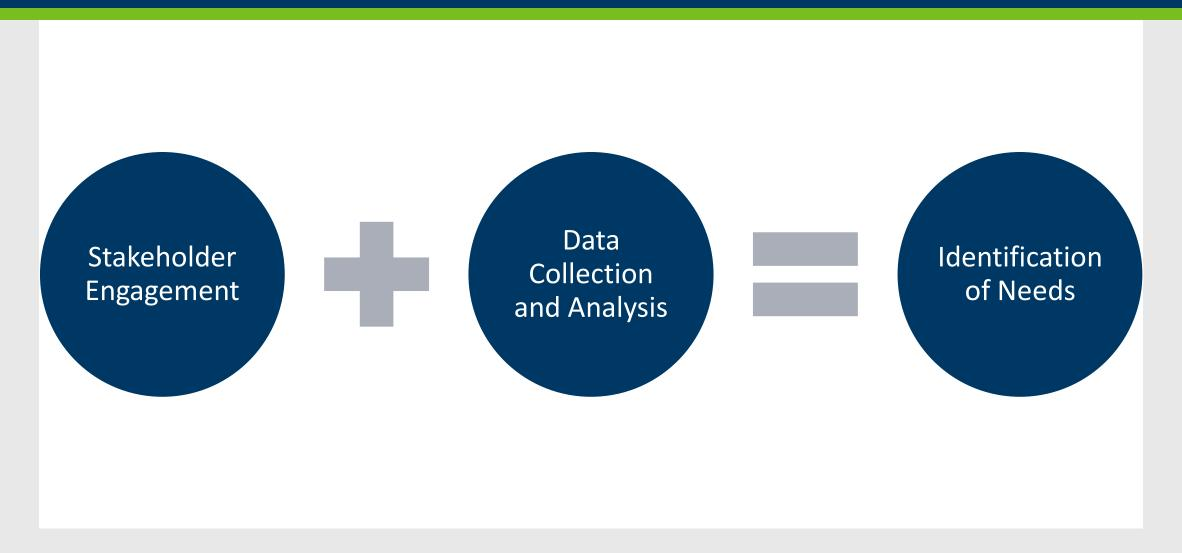


FIVE KEY ELEMENTS:

- » Element One: Student performance on federal accountability indicators
- » Element Two: Program size, scope, quality, and alignment to labor market
- » Element Three: Progress towards implementation of CTE programs of study
- » Element Four: Improving recruitment, retention, and training of CTE professionals, including underrepresented groups
- » Element Five: Progress toward implementation of equal access to and equity within CTE programs

The five key elements of the needs assessment outlined in the law can be divided into three main categories: student performance, labor market alignment, and program implementation. It is important to remember that no single area in the law is more important than any other. To meet federal requirements, your needs assessment must cover all the key elements well.

Identify Needs within Each Element





Here's a Tool to Help

Prioritizing Your Priorities

 Pages 1-9 provide a step-by-step process to rank score the needs identified in the CLNA

Consortium Scoring Form

Each member of the review team should individually score the list of priorities below. As you do so, consider the following guiding questions:

- For each priority identified below, do the data show an existing trend of improvement or decline? How does this trend impact the level
 of prioritization?
- · Are there priority areas that appear in more than one element of the CLNA?

Identified Priority	How long has this been a priority?	How has this been addressed previously?	Magnitude	Will	Impact	Feasibility	Total Score
EXAMPLE: Secondary students with disabilities	5 years	Talked to special education directors	2	2	3	2	9
EXAMPLE: Embed curricular standards for reading, writing, and math into career and technical education courses	2 years	Provide professional development to CTE teachers	1	1	2	1	5
List your priorities here							
List your priorities here							
List your priorities here							

Prioritizing Your Priorities

- Pages 1-8 provide a step-by-step process to rank score the needs identified in the CLNA
- Review team scores priorities and those with the highest scores are the focus for developing your local application

Consortium Scoring Form

Each member of the review team should individually score the list of priorities below. As you do so, consider the following guiding questions:

- For each priority identified below, do the data show an existing trend of improvement or decline? How does this trend impact the level
 of prioritization?
- Are there priority areas that appear in more than one element of the CLNA?

Identified Priority	How long has this been a priority?	How has this been addressed previously?	Magnitude	Will	Impact	Feasibility	Total Score
EXAMPLE: Secondary students with disabilities	5 years	Talked to special education directors	2	2	3	2	9
EXAMPLE: Embed curricular standards for reading, writing, and math into career and technical education courses	2 years	Provide professional development to CTE teachers	1	1	2	1	5
List your priorities here							
List your priorities here							
List your priorities here							



Local Application



What's Required?

Narrative 1: Comprehensive Local Needs Assessment (CLNA)

Narrative 2: Programs of Study

Narrative 3: Workforce Innovation Opportunity Act (WIOA) and other workforce agencies

Narrative 4: Integrated Academic and Technical Skills

Narrative 5: Special Populations

Narrative 6: Work-based Learning

Narrative 7: Early College

Narrative 8: Support to Professionals

Narrative 9: Performance Gaps

Narrative 10: Consortium Governance

Narrative 11: Reserve Funds

Must respond to 11 narrative questions

Narrative 1: Comprehensive Local Needs Assessment (CLNA)

Narrative 2: Programs of Study

Narrative 3: Workforce Innovation Opportunity Act (WIOA) and other

workforce agencies

Narrative 4: Integrated Academic and Technical Skills

Narrative 5: Special Populations

Narrative 6: Work-based Learning

Narrative 7: Early College

Narrative 8: Support to Professionals

Narrative 9: Performance Gaps

Narrative 10: Consortium Governance

Narrative 11: Reserve Funds

- Must respond to 11 narrative questions
- Narrative responses in local application are a request for federal Perkins funding

Narrative 1: Comprehensive Local Needs Assessment (CLNA)

Narrative 2: Programs of Study

Narrative 3: Workforce Innovation Opportunity Act (WIOA) and other

workforce agencies

Narrative 4: Integrated Academic and Technical Skills

Narrative 5: Special Populations

Narrative 6: Work-based Learning

Narrative 7: Early College

Narrative 8: Support to Professionals

Narrative 9: Performance Gaps

Narrative 10: Consortium Governance

Narrative 11: Reserve Funds

- Must respond to 11 narrative questions
- Narrative responses in local application are a request for federal Perkins funding
- Responses to narrative questions should be based on the consortium's plan to address needs identified in the CLNA

Narrative 1: Comprehensive Local Needs Assessment (CLNA)

Narrative 2: Programs of Study

Narrative 3: Workforce Innovation Opportunity Act (WIOA) and other

workforce agencies

Narrative 4: Integrated Academic and Technical Skills

Narrative 5: Special Populations

Narrative 6: Work-based Learning

Narrative 7: Early College

Narrative 8: Support to Professionals


Narrative 9: Performance Gaps

Narrative 10: Consortium Governance

Narrative 11: Reserve Funds

EXAMPLE: Narrative 2:

 Our CLNA indicated a need for health care worker in our region and there is strong interest from students in this program, so our consortium is going to develop a new state recognized program of study in health science program by implementing programs in three school districts over the next two years.



Keep in mind

- You likely will have more needs than available Perkins funding
- Federal money is intended to address your top priorities
- Use Perkins dollars for activities that will have the biggest return on investment for those funds



Here's a Tool to Help

Prioritizing Your Priorities

Local Application Action Planning

 Pages 10-14 provide a step-by-step process to build out strategies from your top priorities

The highest scoring three to five priorities noted above should be used as the starting point for developing an action plan that will be a part of the activities and funding priorities identified in your local application. The template below is intended to serve as starting point for an action plan on how to address the identified priorities within your local application. Add more rows for strategies as needed. Priority 1: List your highest scoring priority here. What is the expected outcome for this priority? By year one? By year 2? What challenges need to be addressed in order to achieve this outcome? Strategies Timeline Who is Responsible? Is this strategy complete? What strategies will be used to achieve this the When will the actions/ tasks Who is involved and what Check off as you complete expected outcome? What resources (including occur? role do they play? each strategy Perkins funding) are required to implement the plan? Strategy 1: Resources: Strategy 2: Resources: Strategy 3: Resources:

Prioritizing Your Priorities

- Pages 10-14 provide a step-by-step process to build out strategies from your top priorities
- Identified strategies should be the basis of the responses to your narrative questions.


Local Application Action Planning						
The highest scoring three to five priorities noted above so the activities and funding priorities identified in your loca plan on how to address the identified priorities within your Priority 1: List your highest scoring priority here.	application. The template belo	w is intended to serve as startin	•			
What is the expected outcome for this priority? By year one? By year 2?						
What challenges need to be addressed in order to achieve this outcome?						
Strategies	Timeline	Who is Responsible?	Is this strategy complete?			
What strategies will be used to achieve this the expected outcome? What resources (including Perkins funding) are required to implement the plan?	When will the actions/tasks occur?	Who is involved and what role do they play?	Check off as you complete each strategy			
Strategy 1:						
Resources:						
Strategy 2:						
Resources:						
Strategy 3:						
Resources:						



Perkins Budget

2/23/2022a Department of Education | education.mn.gov

Perkins Budget Planning



Keep in mind

- You likely will have more needs than available Perkins funding
- Federal money is intended to address your top priorities
- Use Perkins dollars for activities that will have the biggest return on investment for those funds

Questions?

